20 Savile Row London W1S 3PR UK MCS@colchesterglobal.com Phone 44 20 7292.6920 Fax 44 20 7292.6932

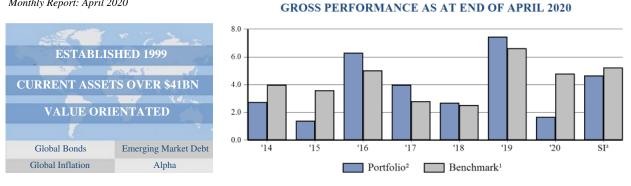
885 Third Avenue, 24th Floor New York, NY 10022, USA MCS@colchesterglobal.com Phone 646 472 1800 Fax 646 472 1810

6 Battery Road, #40-02A Six Battery Road, Singapore 049909 MCS@colchesterglobal.com Phone 65.3158.3760

Colchester Global Government Bond Fund – Class A

COLCHESTER GLOBAL INVESTORS

Monthly Report: April 2020



MARKET COMMENTARY

As many countries started to outline plans towards the end of April for gradually re-opening their economies, and most governments have launched substantial economic support programs, market volatility generally declined over the month. Yields fell modestly in most of the major government bond markets, meaning the FTSE World Government Bond Index gained 0.9% in US dollar hedged terms over the month. As the US dollar was slightly weaker over the month, the unhedged return was 1.2%.

In the US, the more positive sentiment was best exemplified in the S&P 500 equity index, which rose 12.7% over the month. This was despite a backdrop of the largest increase in unemployment the country has ever seen, with more than 20 million people filing initial jobless claims in April alone. In part due to this, the 10-year US Treasury yield hovered just above its recent historical lows, closing the month at 0.64%. This meant a return of 0.7% over the month for the US market, still making it one of the highest returning bond markets for the year to date. Canadian government bonds outperformed Treasuries to return 1.5% over the month. The Bank of Canada has followed the lead of the Federal Reserve in announcing an increase in the scope and scale of its asset purchase program.

Core European bond markets also generated positive returns over the month of April, with the best performer being Austrian debt, rallying by 2.6%. The Italian market had another volatile month as fears mounted it could be downgraded to junk by one or more ratings agencies. S&P affirmed its rating at BBB but Fitch downgraded Italy to BBB-, only one notch above non-investment grade. The agency cited the expected jump in the country's debt/GDP ratio, which exacerbates debt sustainability risks. It did note, however, that the ECB's purchase program provides a significant support for the Italian market and maintains the government's funding costs at a very low level. This rating change brings Fitch and Moody's in line at the lowest investment grade rating with S&P rating Italy one notch higher at BBB. Italian government bonds returned -1.1% in April. Elsewhere in the Eurozone, the Spanish bond market returned 0.3% whilst German government bonds gained 1.3%.

Returns in Latin American bond markets were quite robust over the month. In oil producing economies such as Mexico and Colombia local bonds rallied even as oil prices briefly turned negative for the first time ever during the month. In Mexico the bond market returned 3.5% and in Colombia, 3%. The price of a barrel of oil reached an unprecedented intraday low of around -40 USD as the May futures contract came to expiry. Due to the large decline in end-user demand, oil storage facilities are close to full, and so holders of long positions in futures contracts scrambled to avoid taking delivery. As April drew to a close, oil prices were back in positive territory. In Brazil the bond market was up 1.4% as political headlines took centre stage once again towards the end of the month. The wellrespected Justice Minister resigned over the firing and appointment of a new police chief and threatened to reveal incriminating text messages from the President.

In currency markets the rally in the US dollar waned after a very strong first quarter pushed the currency's valuation towards extreme levels. The Australian dollar was the strongest performer for the month, up 7.0%. This was followed by the 4.1% appreciation of the New Zealand dollar, and the 3.6% rise in the Colombian peso. All three benefitted from the improvement in risk sentiment as investors began to contemplate an easing of restrictions in a number of major economies. This backdrop also supported the Norwegian krone which rallied 2.8% after a tumultuous March. Amongst the worst performing currencies was the Brazilian real, down -4.2%, on the back of the aforementioned political headlines, and the Mexican peso which declined -1.5%.

1. The FTSE World Government Bond Index 100% hedged in Australian dollars (AUD), formerly, The Citigroup World Government Bond Index 100% hedged in Australian dollars (AUD)

2. Colchester Global Government Bond Fund - Class A whose inception date was 19 September 2014. Please see further footnotes on following pages for more details.

3. Annualized returns since inception.

Equity Trustees Limited (ABN 46 004 031 298, AFSL 240975) is the Responsible Entity of the Colchester Global Government Bond Fund (ARSN 168 909 671) (the "Fund"). This document is not intended to be securities or financial product advice and should not be relied upon as such. To obtain a copy of the Fund's PDS please contact Colchester. The PDS should be considered in deciding whether to acquire, or continue to hold, an investment in the Fund. This information is of a general nature only and does not take into account the investment objectives, financial situation or particular needs of any investor and should not be taken as a securities or stock recommendation. These factors should be considered before any investment decision is made in relation to the Fund. The performance of the Fund is not guaranteed. Colchester and Equity Trustees Limited make no representation (express or implied) and shall have no liability in any way arising from the provision of this document for any loss or damage, direct or indirect, arising from the use of this document.

COLCHESTER

Monthly Report: April 2020

Gı	Gross Attribution of Total Returns			
	Portfolio ²	Benchmark ¹	Relative Return	
Monthly	1.25%	0.83%	0.42%	
Bonds	1.12%	0.83%	0.29%	
Currency	0.13%	0.00%	0.13%	

	Top 5 Bond Holdings
1	US Treasury Inflation IX 2.125 15Feb2041
2	US Treasury 2% 15Feb2025
3	US Treasury 1.625% 15Nov2022
4	Japanese Govt 0.1% 20Jun2029
5	US Treasury 5.5% 15Aug2028

Top Active Currency Positions

Portfolio Ex	% of Portfolio	
Overweights		
1	Norwegian Krone	5.3%
2	Mexican Peso	4.2%
3	Swedish Krona	4.0%
Underweights		
1	United States Dollars	-7.6%
2	Euro	-6.2%
3	Swiss Franc	-4.6%

Portfolio Characteristics

	Portfolio ²	Benchmark ¹
Modified Duration	7.19	8.51
Flat Yield	2.41	1.92
Yield to Maturity	1.36	0.41
Average Coupon	2.73	2.36
Average Credit Rating	AA-	AA

Equity Trustees Limited (ABN 46 004 031 298, AFSL 240975) is the Responsible Entity of the Colchester Global Government Bond Fund (ARSN 168 909 671) (the "Fund"). This document is not intended to be securities or financial product advice and should not be relied upon as such. To obtain a copy of the Fund's PDS please contact Colchester. The PDS should be considered in deciding whether to acquire, or continue to hold, an investment in the Fund. This information is of a general nature only and does not take into account the investment objectives, financial situation or particular needs of any investor and should not be taken as a securities or stock recommendation. These factors should be considered before any investment decision is made in relation to the Fund. The performance of the Fund is not guaranteed. Colchester and Equity Trustees Limited make no representation (express or implied) and shall have no liability in any way arising from the provision of this document for any loss or damage, direct or indirect, arising from the use of this document.

Colchester Global Government Bond Fund – Class A

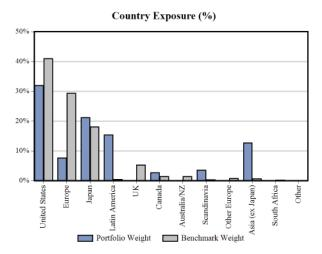
MONTHLY PERFORMANCE COMMENTARY

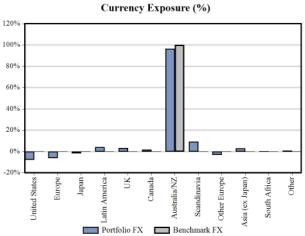
The fund returned 1.25% over the month, outperforming the benchmark which returned 0.83%. Bond selection added 0.29% to relative returns and currency selection added 0.13%. The top three positive bond contributors to relative returns were the overweight positions in Mexican nominal bonds, US inflation-linked bonds and Singaporean nominal bonds. The top three positive currency contributors to relative returns were the short positions in United States Dollars, Euro and Swiss Franc.



Monthly Report: April 2020

MONTH END POSITIONING





PERFORMANCE SINCE INCEPTION

Portfolio	2014	2015	2016	2017	2018	2019	2020	SI ²³
Gross Returns	2.73%	1.38%	6.28%	3.98%	2.68%	7.46%	1.65%	4.65%
Benchmark ¹	3.99%	3.59%	5.02%	2.79%	2.51%	6.63%	4.78%	5.24%
Relative Gross	-1.25%	-2.21%	1.26%	1.18%	0.16%	0.83%	-3.13%	-0.58%
YTD Returns	Q1:20	Apr	YTD					
IID Returns	Q1.20	7301	110					
Gross Returns	0.40%	1.25%	1.65%					
Benchmark ¹	3.92%	0.83%	4.78%					
Relative Gross	-3.52%	0.42%	-3.13%					
F							~	a a

Equity Trustees Limited (ABN 46 004 031 298, AFSL 240975) is the Responsible Entity of the Colchester Global Government Bond Fund (ARSN 168 909 671) (the "Fund"). This document is not intended to be securities or financial product advice and should not be relied upon as such. To obtain a copy of the Fund's PDS please contact Colchester. The PDS should be considered in deciding whether to acquire, or continue to hold, an investment in the Fund. This information is of a general nature only and does not take into account the investment objectives, financial situation or particular needs of any investor and should not be taken as a securities or stock recommendation. These factors should be considered before any investment decision is made in relation to the Fund. The performance of the Fund is not guaranteed. Colchester and Equity Trustees Limited make no representation (express or implied) and shall have no liability in any way arising from the provision of this document for any loss or damage, direct or indirect, arising from the use of this document.



DISCLAIMERS

- Valuation and returns have been calculated in AUD as at month end. The WM-Reuters exchange rate used by the index provider in compiling their index is the predominant exchange rate used in valuing the Fund.
- Past performance is no guarantee of future performance and the value of any investment may fall as well as rise. This information is provided for indicative purposes only, and is supplied in good faith based on sources which we believe, but do not guarantee, to be accurate or complete as of the date of this document.

Such information is current as of the date of this document and may be subject to change without notice. This document is not to be used or considered as an offer to sell or solicitation of an offer to buy any securities. Nothing in this document should be construed as providing any type of investment, tax or other advice. A full performance presentation in compliance with the Global Investment Performance Standards (GIPS ®) is available upon request. Additional information regarding policies and procedures for calculating and reporting returns is also available on request.

- The portfolio's guidelines are set out in PDS of the fund. Investment management fees are described in PDS of the fund.
- The gross performance record presented above does not reflect the deduction of management and custody fees, which will reduce overall client returns. As an example of the impact of investment management fees on the net return to investors: the value of a A\$10 million investment at inception of 19 September 2014 on which the highest 60 basis points was payable, would be worth A\$12.910 million gross of investment management fees and A\$12.478 million net of fees as at the end of April 2020. The basis for calculating this example is to start with an investment amount, apply the monthly gross performance to the previous computed month end value, and deduct the highest fees payable (60.0 basis points) to compute the new month end value net of fees.Investment management fees are described in the current prospectus.
- Colchester Global Investors (Singapore) Pte. Ltd. is registered in Singapore, Company Registration No: 201202440M. Registered Office: 6
 Battery Road #40-02A, Six Battery Road, Singapore 049909. Colchester Global Investors (Singapore) Pte. Ltd. holds a capital markets services
 licence in fund management issued by the Monetary Authority of Singapore pursuant to the Securities and Futures Act, Chapter 289 of
 Singapore. Colchester Global Investors (Singapore) Pte. Ltd. is exempt from the requirement to hold an Australian financial services licence
 under the Corporations Act 2001 (Cwlth) in respect of financial services provided. Colchester Global Investors (Singapore) Pte. Ltd. is
 regulated by the Monetary Authority of Singapore under Singaporean laws which differ from Australian laws.
- London Stock Exchange Group plc and its group undertakings (collectively, the "LSE Group"). © LSE Group 2020. FTSE Russell is a
 trading name of certain of the LSE Group companies. "FTSE®" is a trade mark of the relevant LSE Group companies and is used by any other
 LSE Group company under license. "TMX®" is a trade mark of TSX, Inc. and used by the LSE Group under license. All rights in the FTSE
 Russell indexes or data vest in the relevant LSE Group company which owns the index or the data. Neither LSE Group nor its licensors accept
 any liability for any errors or omissions in the indexes or data and no party may rely on any indexes or data contained in this communication.
 No further distribution of data from the LSE Group is permitted without the relevant LSE Group company's express written consent. The LSE
 Group does not promote, sponsor or endorse the content of this communication.

Equity Trustees Limited (ABN 46 004 031 298, AFSL 240975) is the Responsible Entity of the Colchester Global Government Bond Fund (ARSN 168 909 671) (the "Fund"). This document is not intended to be securities or financial product advice and should not be relied upon as such. To obtain a copy of the Fund's PDS please contact Colchester. The PDS should be considered in deciding whether to acquire, or continue to hold, an investment in the Fund. This information is of a general nature only and does not take into account the investment objectives, financial situation or particular needs of any investor and should not be taken as a securities or stock recommendation. These factors should be considered before any investment decision is made in relation to the Fund. The performance of the Fund is not guaranteed. Colchester and Equity Trustees Limited make no representation (express or implied) and shall have no liability in any way arising from the provision of this document for any loss or damage, direct or indirect, arising from the use of this document.