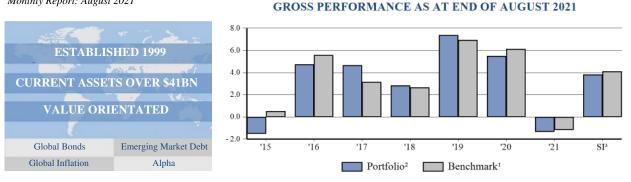
20 Savile Row London W1S 3PR UK MCS@colchesterglobal.com Phone 44 20 7292.6920 Fax 44 20 7292.6932

885 Third Avenue, 24th Floor New York, NY 10022, USA MCS@colchesterglobal.com Phone 646 472 1800 Fax 646 472 1810

6 Battery Road, #40-02A Six Battery Road, Singapore 049909 MCS@colchesterglobal.com Phone 65.3158.3760

Colchester Global Government Bond Fund – Class N ISIN: AU60ETL04677

Monthly Report: August 2021



MARKET COMMENTARY

Financial markets looked to the Federal Reserve's annual symposium in Jackson Hole, Wyoming this month, hoping to get a clearer picture of the road map for US monetary policy. Although little was given away in terms of clear policy direction, it appears that tapering of the USD120bn per month quantitative easing program will start later this year. Chair of the Federal Reserve Jerome Powell was at pains to stress however that the reduction in asset purchases was not a direct signal regarding the timing of increases to the policy rate. The FTSE World Government Bond Index was down -0.3% in USD hedged terms, with the unhedged index down -0.6% as the US dollar gained a little over the month.

Although financial markets may have been focussed on Jackson Hole, the real economy in the United States continues to strengthen. Unemployment fell from 5.9% to 5.4% during the month as hiring continues to be strong. There are now signs that there could be shortages of labour in sectors that laid off large numbers of workers last year such as the hospitality sector, whilst there are also shortages in the transportation industry. The negative side of the economic recovery is that the inflation rate remains elevated, this was the second month that inflation came in at 5.4%, although the core inflation rate did fall slightly to 4.3%. Both readings are considerably above the Federal Reserve's medium-term target but US Treasuries remained relatively stable, returning -0.1% over the month. In Canada political events took centre stage with Prime Minister Trudeau calling an election two years ahead of schedule. Initially this was viewed as a smart political move with Trudeau expected to win comfortably, but it now seems the vote may be much closer than expected and the gamble may not pay off. Canadian bonds were flat over the month.

In Europe there is less pressure on the European Central Bank (ECB) to start tightening monetary policy, but inflation is rising and the more hawkish policy makers have become more vocal. Inflation in the Eurozone rose to 3%, this is the highest rate since 2011. So far, the ECB has taken a similar view to US policymakers that the rise in inflation is likely to prove transitory. Although not as strong as the US labour market, unemployment is falling, and the Eurozone rate has now reduced to 7.6%. German bonds fell over the month, returning -0.6%. In the UK, Covid-related restrictions have largely been removed, and the economy has recovered strongly. The vaccination program has helped to keep hospitalisation rates at relatively low levels. The bond market in the UK sold off by -0.9% in August.

Whilst the UK was coming out of social distancing measures, parts of Australia and New Zealand were forced back into lockdowns. After both countries had handled the first wave of the virus last year very well, the respective economies had been growing strongly. It was expected that New Zealand would be the first developed country to raise interest rates in August, but with restrictions renewed, this has been delayed. New Zealand bonds returned -1.3% whereas Australian bonds generated a positive return of 0.2%. Although many central banks are still on hold, in emerging markets there have been rate rises over the last few months as inflation picked up. The Mexican central bank increased rates for the second time this year to bring rates to 4.5%. The Mexican bond market reacted positively, returning 0.5%.

Overall, the US dollar gained against the benchmark currencies in August. Some of the weaker currencies included the Canadian dollar, down -1.2% along with the Australian dollar which fell by 0.6%. Currencies that gained over the month included the Norwegian krone, up 1.5% and the Colombian peso which rose 2.7%. In Malaysia the fact that Ismail Yaakob took over as prime minister did not worry the currency markets and the ringgit gained 1.5%. The Japanese yen was flat against the US dollar this month.

3. Annualized returns since inception.

^{1.} The FTSE World Government Bond Index 100% hedged in New Zealand dollars (NZD), formerly, The Citigroup World Government Bond Index 100% hedged in New Zealand dollars (NZD)

^{2.} Colchester Global Government Bond Fund - Class N ISIN: AU60ETL04677 whose inception date was 03 December 2015. Please see further footnotes on following pages for more details.

Equity Trustees Limited (ABN 46 004 031 298, AFSL 240975) is the Responsible Entity of the Colchester Global Government Bond Fund (ARSN 168 909 671) (the "Fund"). This document is not intended to be securities or financial product advice and should not be relied upon as such. To obtain a copy of the Fund's PDS please contact Colchester. The PDS should be considered in deciding whether to acquire, or continue to hold, an investment in the Fund. This information is of a general nature only and does not take into account the investment objectives, financial situation or particular needs of any investor and should not be taken as a securities or stock recommendation. These factors should be considered before any investment decision is made in relation to the Fund. The performance of the Fund is not guaranteed. Colchester and Equity Trustees Limited make no representation (express or implied) and shall have no liability in any way arising from the provision of this document for any loss or damage, direct or indirect, arising from the use of this document.



Monthly Report: August 2021

Gross Attribution of Total Returns					
	Portfolio ²	Benchmark ¹	Relative Return		
Monthly	-0.17%	-0.30%	0.13%		
Bonds	-0.06%	-0.30%	0.23%		
Currency	-0.10%	0.00%	-0.10%		

Top 5 Bond Holdings			
1	US Treasury Inflation IX 2.125 15Feb2041		
2	Japanese Government 0.3% 20Jun2039		
3	Japanese Government 0.1% 20Sep2029		
4	US Treasury 2.75 15Feb2024		
5	Singapore Government 3.5 1Mar 2027		

Top Active Currency Positions

Portfolio Ex	% of Portfolio	
Overweights		
1	Malaysia Ringgit	3.3%
2	Japanese Yen	3.3%
3	Mexican Peso	2.9%
Underweights		
1	New Zealand Dollars	-21.7%
2	Australian Dollars	0.0%

Portfolio Characteristics				
	Portfolio ²	Benchmark ¹		
Modified Duration	7.32	8.70		
Flat Yield	2.56	1.56		
Yield to Maturity	1.66	0.45		
Average Coupon	2.77	1.89		
Average Credit Rating	AA-	AA		

Equity Trustees Limited (ABN 46 004 031 298, AFSL 240975) is the Responsible Entity of the Colchester Global Government Bond Fund (ARSN 168 909 671) (the "Fund"). This document is not intended to be securities or financial product advice and should not be relied upon as such. To obtain a copy of the Fund's PDS please contact Colchester. The PDS should be considered in deciding whether to acquire, or continue to hold, an investment in the Fund. This information is of a general nature only and does not take into account the investment objectives, financial situation or particular needs of any investor and should not be taken as a securities or stock recommendation. These factors should be considered before any investment decision is made in relation to the Fund. The performance of the Fund is not guaranteed. Colchester and Equity Trustees Limited make no representation (express or implied) and shall have no liability in any way arising from the provision of this document for any loss or damage, direct or indirect, arising from the use of this document.

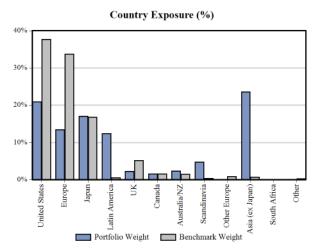
MONTHLY PERFORMANCE COMMENTARY

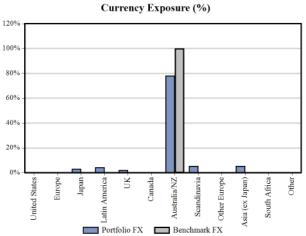
The fund returned -0.17% over the month, outperforming the benchmark which returned -0.30%. Bond selection added 0.23% to relative returns, while currency selection detracted -0.10%. The top three positive bond contributors to relative returns were the underweight positions in Europe and United Kingdom and the overweight position in Indonesia. The top three currency detractors from relative returns were the long positions in British Pound, Mexican Peso and Swedish Krona.



Monthly Report: August 2021

MONTH END POSITIONING





PERFORMANCE SINCE INCEPTION

Portfolio	2015	2016	2017	2018	2019	2020	2021	SI ²³
Gross Returns	-1.50%	4.73%	4.64%	2.82%	7.38%	5.51%	-1.34%	3.82%
Benchmark ¹	0.52%	5.58%	3.14%	2.66%	6.93%	6.14%	-1.15%	4.11%
Relative Gross	-2.02%	-0.85%	1.50%	0.16%	0.45%	-0.63%	-0.19%	-0.29%
YTD Returns	01:21	02:21	Jul	Aug	YTD			
Gross Returns	-3.54%	1.52%	0.92%	-0.17%	-1.34%			
Benchmark ¹	-3.09%	0.78%	1.51%	-0.30%	-1.15%			
Relative Gross	-0.45%	0.73%	-0.59%	0.13%	-0.19%			

Equity Trustees Limited (ABN 46 004 031 298, AFSL 240975) is the Responsible Entity of the Colchester Global Government Bond Fund (ARSN 168 909 671) (the "Fund"). This document is not intended to be securities or financial product advice and should not be relied upon as such. To obtain a copy of the Fund's PDS please contact Colchester. The PDS should be considered in deciding whether to acquire, or continue to hold, an investment in the Fund. This information is of a general nature only and does not take into account the investment objectives, financial situation or particular needs of any investor and should not be taken as a securities or stock recommendation. These factors should be considered before any investment decision is made in relation to the Fund. The performance of the Fund is not guaranteed. Colchester and Equity Trustees Limited make no representation (express or implied) and shall have no liability in any way arising from the provision of this document for any loss or damage, direct or indirect, arising from the use of this document.



DISCLAIMERS

- Valuation and returns have been calculated in NZD as at month end. The WM-Reuters exchange rate used by the index provider in compiling their index is the predominant exchange rate used in valuing the Fund.
- Past performance is no guarantee of future performance and the value of any investment may fall as well as rise. This information is provided for indicative purposes only, and is supplied in good faith based on sources which we believe, but do not guarantee, to be accurate or complete as of the date of this document.

Such information is current as of the date of this document and may be subject to change without notice. This document is not to be used or considered as an offer to sell or solicitation of an offer to buy any securities. Nothing in this document should be construed as providing any type of investment, tax or other advice. A full performance presentation in compliance with the Global Investment Performance Standards (GIPS ®) is available upon request. Additional information regarding policies and procedures for calculating and reporting returns is also available on request.

- The portfolio was in compliance with applicable investment guidelines throughout August 2021. The portfolio's guidelines are set out in the current prospectus.
- The gross performance record presented above does not reflect the deduction of management and custody fees, which will reduce overall client returns. As an example of the impact of investment management fees on the net return to investors: the value of a NZ\$10 million investment at inception of 03 December 2015 on which the highest 70 basis points was payable, would be worth NZ\$12.406 million gross of investment management fees and NZ\$11.916 million net of fees as at the end of August 2021. The basis for calculating this example is to start with an investment amount, apply the monthly gross performance to the previous computed month end value, and deduct the highest fees payable (70.0 basis points) to compute the new month end value net of fees.Investment management fees are described in the current prospectus.
- · Clients may request net performance results at fees agreed in their Investment Management Agreement at any time
- Colchester Global Investors (Singapore) Pte. Ltd. is registered in Singapore, Company Registration No: 201202440M. Registered Office: 6
 Battery Road #40-02A, Six Battery Road, Singapore 049909. Colchester Global Investors (Singapore) Pte. Ltd. holds a capital markets services
 licence in fund management issued by the Monetary Authority of Singapore pursuant to the Securities and Futures Act, Chapter 289 of
 Singapore. Colchester Global Investors (Singapore) Pte. Ltd. is exempt from the requirement to hold an Australian financial services licence
 under the Corporations Act 2001 (Cwlth) in respect of financial services provided. Colchester Global Investors (Singapore) Pte. Ltd. is
 regulated by the Monetary Authority of Singapore under Singaporean laws which differ from Australian laws.
- London Stock Exchange Group plc and its group undertakings (collectively, the "LSE Group"). © LSE Group 2021. FTSE Russell is a trading name of certain of the LSE Group companies. "FTSE®" is a trade mark of the relevant LSE Group companies and is used by any other LSE Group company under license. "TMX®" is a trade mark of TSX, Inc. and used by the LSE Group under license. All rights in the FTSE Russell indexes or data vest in the relevant LSE Group company which owns the index or the data. Neither LSE Group nor its licensors accept any liability for any errors or omissions in the indexes or data and no party may rely on any indexes or data contained in this communication. No further distribution of data from the LSE Group is permitted without the relevant LSE Group company's express written consent. The LSE Group does not promote, sponsor or endorse the content of this communication.

Equity Trustees Limited (ABN 46 004 031 298, AFSL 240975) is the Responsible Entity of the Colchester Global Government Bond Fund (ARSN 168 909 671) (the "Fund"). This document is not intended to be securities or financial product advice and should not be relied upon as such. To obtain a copy of the Fund's PDS please contact Colchester. The PDS should be considered in deciding whether to acquire, or continue to hold, an investment in the Fund. This information is of a general nature only and does not take into account the investment objectives, financial situation or particular needs of any investor and should not be taken as a securities or stock recommendation. These factors should be considered before any investment decision is made in relation to the Fund. The performance of the Fund is not guaranteed. Colchester and Equity Trustees Limited make no representation (express or implied) and shall have no liability in any way arising from the provision of this document for any loss or damage, direct or indirect, arising from the use of this document.